

## Direction to 3/F, MPZ Room 2, HKU Main Library

- 1. Use exit A2 of the HKU MTR station.
- 2. Take the lift to Level FB (Footbridge).
- 3. On arrival on the Footbridge, keep to the left along University Street.



4. Walk along University Street





5. At the end of the street, turn left. Walk towards the lift.


6. Keep walking until reaching the main library which is at the 2/F.




7. The library entrance is on the 2/F. You can inform the security guard that you are attending the seminar and they will allow you to enter the library.



8. Go to the right and take the lift to reach the 3/F.



9. Follow the instructions to reach Multi-purpose Zone (MPZ) Room 2.



10. Go straight ahead and you will see the entrance at the end.

